

# High Wealth Preservation, Risk Focused Portfolio

#### **PORTFOLIO OBJECTIVE**

The Risktailors High Wealth Preservation, Risk Focused portfolio aims to deliver better risk-adjusted returns than the IA mixed investment with 0-35% share allocatio over a five-year rolling horizon.

#### PORTFOLIO OVERVIEW

The RiskTailors High Wealth Preservation, Risk Focused portfolio seeks to achieve its objective by gaining exposure to a range of global asset classes through cost effective ETF solutions. The allocation to each asset class is reoptimised every quarter to maximise returns relative to market volatility. It will typically maintain an exposure to global equities of between 13% and 15% depending on the prevailing macroeconomic and market conditions. RiskTailors expects the portfolio to provide returns in line with the IA mixed investment with 0-35% share allocation, but with generally lower levels of volatility.

## **PORTFOLIO FACTS**

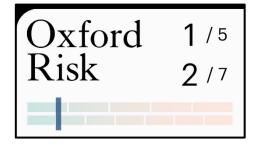
Investment manager: RiskTailors

Total cost\*: 0.50%

Base currency: Sterling

\* Includes annual management costs (AMC), underlying costs and transaction

Source: RiskTailors, LSEG Refinitiv

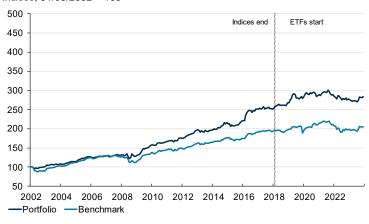


#### **PERFORMANCE**

## All history

### Portfolio performance

Indices, 01/05/2002 = 100

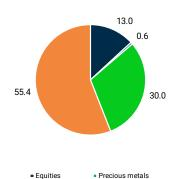


Source: LSEG Refinitiv, RiskTailors

The chart refers to simulated past performance and past performance is not a reliable indicator of future performance.

## **Current asset allocation**

Gilts



Corporate bonds

Portfolio asset allocation					
Asset class ranges	Min.	Max.			
Equities	13%	15%			
Precious metals	0%	45%			
Gilts	15%	30%			
Corporate bonds	45%	65%			

Risk warning: Past performance is no guarantee of future results. The value of investments and the income from them can fall and you may get back less than you invested. The simulated performance is shown net of average transaction costs of 3.5 bps.



# High Wealth Preservation, Risk Focused Portfolio

### **PERFORMANCE**

Period performance, percentage points, annualised								
	2024 Q1 (Q on Q)	YTD	1 Year	3 Year	5 Year	10 Year		
Portfolio	0.4	-0.4	2.1	-0.2	1.2	3.7		
Benchmark	-0.5	-0.5	3.7	-1.0	0.8	2.2		
Calendar year performance, percentage points								
		2023	2022	2021	2020	2019		
Portfolio		2.4	-7.0	0.9	5.9	6.4		
Benchmark		5.8	-11.2	2.9	3.3	8.8		
Risk characteristics:								
Volatility, per	cent		1 Year	3 Year	5 Year	10 Year		
Portfolio			4.0	4.5	5.0	5.0		
Benchmark			5.1	6.0	6.5	5.3		
Max loss, per o	ent							
Portfolio			-10.0	-10.0	-10.0	-10.0		
Benchmark			-12.3	-13.4	-13.4	-13.4		
Sharpe ratio								
Portfolio			0.5	0.0	0.2	0.8		
Benchmark			0.7	-0.2	0.1	0.4		

All figures in these tables up to March 2024 refer to simulated past performance and past performance is not a reliable indicator of future performance.

Source: LSEG Refinitiv, RiskTailors

#### **COMMENTARY**

Q1 2024 was the third complete quarter since RiskTailors' launch that our portfolios have been at risk-on allocation to reflect the change in macroeconomic conditions. By the end of the quarter, the Fathom Risk-Off Gauge (FROG) — a probabilistic assessment of whether markets are in a risk-on or off phase — has stayed into risk-on territory. Although pressure from geopolitical developments added volatility on the month-to-moth assessment, risk-on prevailed at the end of the quarter. The products continue to perform according to expectations of its risk and investment journey preference. The risk-on deployment helped in closing the gap with the benchmark at the end of 2023. But in 2024, the evolving risk-on allocation helped all products to move ahead of their benchmarks. Especially the less risk averse balanced, reward, and high reward products moved 1.9% and 7.2% ahead of their benchmarks, YTD, reflecting the dynamism of the allocation process. For Q2 2024 there are still two major risks that could derail the global economy (while both risks could be amplified by an escalation in geopolitical tensions): a further credit squeeze triggered by the impact of interest rates that are left high for too long, and a persistent inflationary pressure that could force central banks to tighten policy further. These two scenarios have been named 'It's out for delivery' and 'Sticky inflation'. Only the US seems able to avoid both risks in 2024. The RiskTailors asset allocation framework monitors these types of risks as the macroeconomic and market environment evolves. The few rebalancing changes at the end of Q1 2024 slightly increase government over corporate fixed income. The expose to equities and precious metal will remain roughly the same.

This document is only aimed at professional advisers and regulated firms only and should not be passed on to or relied upon by any other persons. It is not intended for retail investors, who should obtain professional or specialist advice before taking any action. Risk Tailors Limited makes no warranties or representations regarding the accuracy or completeness of the information contained herein. This information represents the views and forecasts of RiskTailors at the date of issue but may be subject to change without reference or notification to you. This document shall not be deemed to constitute financial or investment advice in any way and shall not constitute a regulated activity for the purposes of the Financial Services and Markets Act 2000 and does not constitute or be deemed to constitute an invitation or inducement to any person to engage in investment activity. Should you undertake any investment activity based on information contained herein, you do so entirely at your own risk and RiskTailors shall have no liability whatsoever for any loss, damage, costs or expenses incurred or suffered by you as a result. Past performance is not an indication of future returns.



